

# ÄKTA™ pure micro

**Enabling small sample volumes and micropreparative columns** 





### Introduction

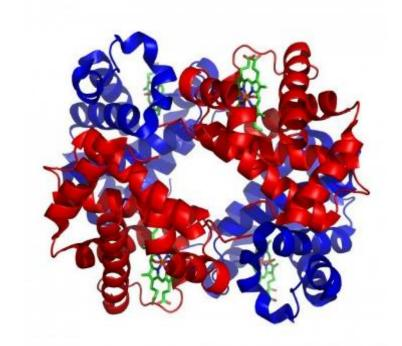
# Knowing the 3D structure is essential to understanding the function of a protein

In recent years, technical development has led to cryo-EM becoming the preferred technique in structural biology.

Cryo-EM enables structural determination of difficult targets and captures the native state of the molecules.

Top challenges when purifying proteins for cryo-EM experiments include:

- Limited sample volume in microliter (μL) scale.
- The inability of the chromatography system to handle limited sample volumes.

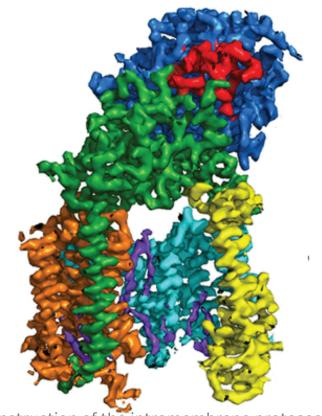


Hemoglobin

### What is required for a successful cryo-EM experiment?

- Only a few microliters (µL) of sample required
- Sample concentration in the range of 0.1 to 5 mg/mL
- Compositional and conformational homogeneity
- Modification/ treatment for increased stability (complexes, membrane proteins)

Ensuring sample quality puts high demand on protein characterization and purification.



Single particle reconstruction of the intramembrane protease  $\gamma$ -secretase at 3.4Å (nm) resolution.

# 2

## Introducing ÄKTA™ pure micro

# ÄKTA™ lab-scale systems: added functionality to ÄKTA™ pure supporting microscale purification

#### ÄKTA™ start

- Transition from manual to automated purification
- Educational tool
- Affordable and easy-to-use

# Division Masser

#### ÄKTA™ go

- Achieve desired purity with ease
- Routine purifications
- Make the most of valuable bench/cold room space
- Quick method creation



#### ÄKTA™ pure

- Flexible to match current and future purification challenges
- Advanced automation setups
- Automated multistep
- Microscale purification



#### ÄKTA™ avant

- Productivity in PD
- Secure
- Scale-up



### ÄKTA™ pure micro

- High performance for increased resolution with minimized internal volumes
- Allows for fraction collection in small droplets
- Together with UNICORN™ 7 software and fraction collector F9-T provides a complete solution for micropreparative purification
- Equip your ÄKTA™ pure 25M for micropreparative runs using our Micro kit\*



<sup>\*</sup>Requires update to UNICORN™ 7.6 or higher and ÄKTA™ pure 25 Instrument Configuration version 2.0 or higher.

### ÄKTA™ pure micro with optimized flow path for high performance microscale purification

#### **Tubing kit**

Minimize sample dilution and maintain peak resolution with lowvolume tubing kit adapted for column size used.

#### Micro injection valve

Minimize sample dilution between injection valve and column inlet to ensures SEC<sup>1</sup> resolution.

#### Micro outlet valve

Maintain peak resolution between outlet and fraction collector.

# **Column clamp**

Hold SEC<sup>1</sup> column mounted directly on UV for minimized system volume

#### **UV** microflow cell

Minimize sample dilution after column and gives less peak broadening.

#### Micro conductivity monitor

Minimize sample dilution after column and gives less peak broadening.

Keep track of salt peak in SEC1 and gradient formation for IEX2

#### Mixer chamber

Optimizes gradient for IEX2



Minimize sample dilution after column for less peak broadening

### Fraction collector F9-T for micropreparative purification



- Recommended fraction collector for ÄKTA™ pure micro
- Dual plate faction collector
  - Microtiter plates
  - Microplate holder
- Micro nozzle creates small drops
- Drop sync for spillage free fractionation
- UNICORN™ 7.6 (or later version) required



# Columns, fraction collector, software, service for microscale purification

#### **Cytiva columns** for cryo-EM applications:

Technique	Prepacked columns	Dimensions
SEC	Superdex™ Increase	10/300, 5/150, 3.2/300
IEX	Capto™ HiRes	5/50

Resins with bead size down to  $5 \mu m^1$  can be used.

ALIAS™ Bio autosampler, to handle multiple samples, down to 1 µL.

**UNICORN™ 7 software**, designed to quickly get started using pre-defined methods for microscale purification.

Service offering will be available for installation.

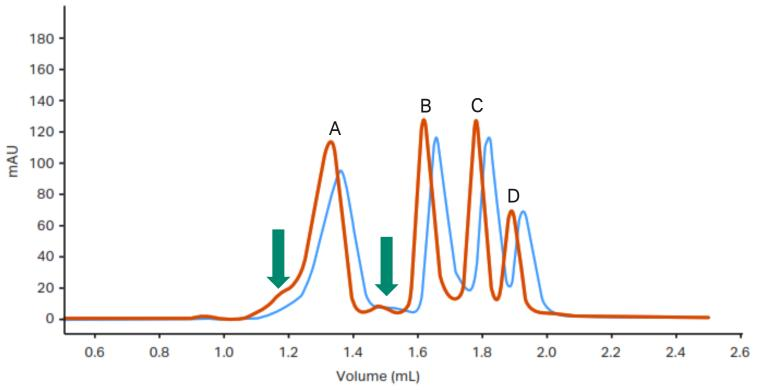
<sup>&</sup>lt;sup>1</sup> For long columns, back pressure may cause problems and require decreased flow rate.



# 3

### Performance

### ÄKTA™ pure micro for improved resolution and sharper peaks



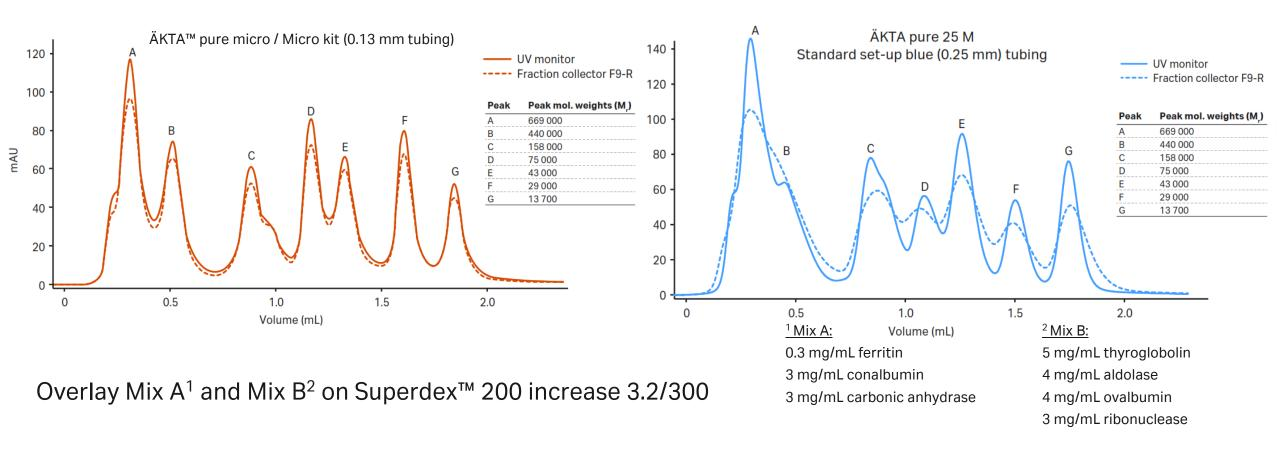
Superdex™ 200 Increase 3.2/300 column

	Peak volume at half height (mL)		
Peak*	Standard ÄKTA™ pure	ÄKTA™ pure micro/ Micro kit	
Peak A	0.113	0.098	
Peak B	0.063	0.054	
Peak C	0.059	0.047	
Peak D	0.054	0.049	

	Resolution		
Peak*	Standard ÄKTA™ pure	ÄKTA™ pure micro/ Micro kit	
Peak A			
Peak B	1.97	2.23	
Peak C	1.55	1.87	
Peak D	1.13	1.35	

<sup>\*</sup>Peak A: Ferritin; Peak B: Conalbumin; Peak C: Carbonic anhydrase; Peak D: RNase

# Comparing peak resolution at column outlet and fraction collector shows maintained resolution



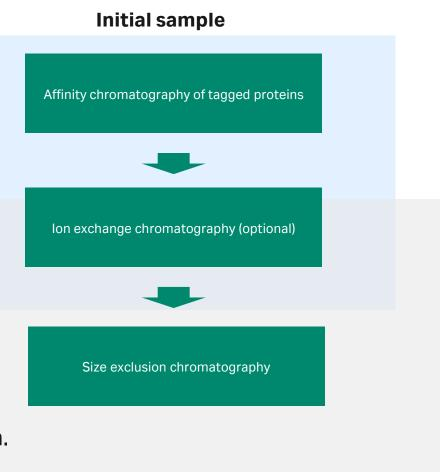
### ÄKTA™ pure micro supports cryo-EM purifications

#### Standard ÄKTA™ pure:

For larger samples, revert to standard ÄKTA™ pure 25.

#### ÄKTA™ pure micro:

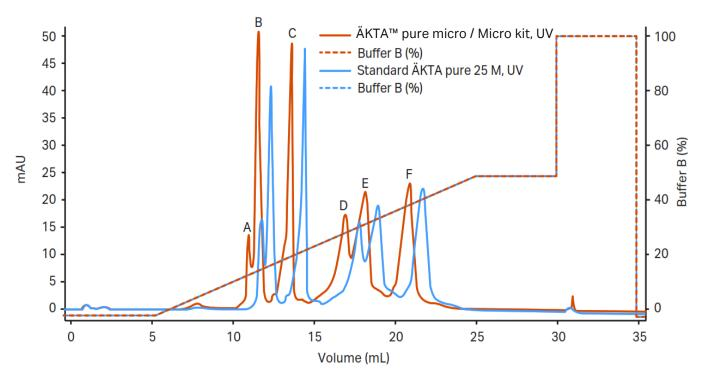
- Supports IEX runs on Capto™ HiRes
  1 mL columns at microliter (µL) scale.
- SEC on Superdex<sup>™</sup> Increase 3.2/300 columns at microliter scale.
- Simply change tubing after column valve outlet to fraction collector and run on the same system configuration.





### Peak resolution – AIEX (Capto™ HiRes Q 5/50)

- ÄKTA™ pure micro system works with 1 mL Capto™ HiRes columns.
- Use the blue tubing kit to minimize system back pressure.



- A. apo-Transferrin
- B. apo-Transferrin
- C.  $\alpha$ -Lactalbumin
- D. β-Lactoglobulin
- E. β-Lactoglobulin
- F. Amyloglucosidase

	Peak volume at half height (mL)		
Peak	Standard ÄKTA™ pure with blue (0.25 mm) tubing	ÄKTA™ pure micro/ Micro kit	
Peak A	0.221	0.177	
Peak B	0.278	0.242	
Peak C	0.222	0.221	
Peak D	0.559	0.537	
Peak E	1.015	0.929	
Peak F	0.837	0.831	

16

# ÄKTA™ pure micro for small sample volumes and micropreparative columns



- Adresses protein purification challenges for cryo-EM samples
- High performance for increased resolution with minimized internal volumes
- Combine with fraction collector F9-T for collection in microtiter plates
- Equip your ÄKTA™ pure 25M for micropreparative runs using our Micro kit



Cytiva and the Drop logo are trademarks of Global Life Sciences IP Holdco LLC or an affiliate.

ÄKTA, Capto, Superdex, and UNICORN are trademarks of Global Life Sciences Solutions USA LLC or an affiliate doing business as Cytiva.

ALIAS is a trademark of Spark Holland BV. Eppendorf is a trademark of Eppendorf AG. All other third-party trademarks are the property of their respective owners.

Any use of UNICORN is subject to Cytiva Standard Software End-User License Agreement for Life Sciences Software Products. A copy of this Standard Software End-User License Agreement is available on request.

© 2020-2021 Cytiva

All goods and services are sold subject to the terms and conditions of sale of the supplying company operating within the Cytiva business. A copy of those terms and conditions is available on request. Contact your local Cytiva representative for the most current information.

For local office contact information, visit cytiva.com/contact

cytiva.com CY15819-20APR21-PP